

International Journal of Engineering Research ISSN: & Management Technology

July-2018 Volume 5, Issue-4

ISSN: 2348-4039

www.ijermt.org

A COMPARATIVE STUDY OF OPTIMIZATION PROCESS PARAMETER OF CNC MILLING

JITENDER KUMAR¹ JAGMAIL SINGH² Research Scholar, M.Tech, HCTM Technical Campus, Kaithal¹ Assistant Professor HCTM Technical Campus, Kaithal²

ABSTRACT:

Among several CNC industrial machining processes, milling is a fundamental machining operation. End milling is the most common metal removal operation encountered. It is widely used in a variety of manufacturing in industries. The quality of the surface plays a very important role in the performance of milling as a good-quality milled surface significantly improves fatigue strength, corrosion resistance, or creep life. Taguchi's robust design method is suitable to analyze the metal cutting problem as described in the present work. In end milling, increase in cutting speed, decrease in feed rate and increase in depth of cut will decreases the surface roughness within specified test range. In end milling, use of high cutting speed (358.8m/min.), low feed rate (0.08mm/tooth) and high depth of cut (0.3mm) are optimized parameters to obtained better surface finish for the specific test range in a H13 material. In end milling, increase in cutting speed, increases in feed rate and increase in cutting speed rate and cutting speed are by far the most dominant factor then the depth of cut for surface finish. High feed rate (0.15mm/tooth), high depth of cut (0.3mm) and high cutting speed (358.8m/min) are optimized parameters for higher value of resultant Material removal rate for the specific test range.

KEYWORDS: Milling Process, Roughness, Anova, Taguchi Design

Email: editor@ijermt.org

INTRODUCTION:

This experiment gives the effect of different machining parameters (cutting speed, feed, and depth of cut) on Surface Roughness and Material Removal Rate in end milling. The demand for high quality and fully automated production focus attention on the surface condition of the product, surface finish of the machined surface is most important due to its effect on product appearance, function, and reliability. For these reasons it is important to maintain consistent tolerances and surface finish.

Among several CNC industrial machining processes, milling is a fundamental machining operation. End milling is the most common metal removal operation encountered. It is widely used in a variety of manufacturing in industries. The quality of the surface plays a very important role in the performance of milling as a good-quality milled surface significantly improves fatigue strength, corrosion resistance, or creep life. The surface generated during milling is affected by different factors such as vibration, spindle run–out, temperature, tool geometry, feed, cross-feed, tool path and other parameters. During finish milling, the depth of cut is small. [28]. Technological parameter range plays a very important role on surface roughness [1]. In end milling, use of high cutting speed, low feed rate and low depth of cut are recommended to obtained better surface finish for the specific test range in a specified material [2].Material removal rate (MRR) is an important control factor of machining operation and the control of machining rate is also critical for production planners [27]. MRR is a measurement of productivity & it can be expressed by analytical derivation as the product of the width of cut, the feed velocity of milling cutter and depth of cut [7]. Cutting feed is the most dominated factor for surface finish. The most important interactions, that effect surface roughness of machined surfaces, are between the cutting feed and depth of cut, and between cutting feed and cutting speed [11]. Surface Roughness is affected negatively if the applied force is increased [14].

International Journal of Engineering Research & Management Technology

Email:<u>editor@ijermt.org</u>

July- 2018 Volume 5, Issue 4

www.ijermt.org

ISSN: 2348-4039

roughness at the same feed rate becomes higher when a small nose radius is used [13]. Effort to increase productivity and MRR was maximized by optimal selection of feed rate, geometric boundary conditions [4]. **OVERVIEW OF MILLING PROCESS**

MILLING

Milling is a process of producing flat and complex shapes with the use of multi-tooth cutting tool, which is called a milling cutter and the cutting edges are called teeth. The axis of rotation of the cutting tool is perpendicular to the direction of feed, either parallel or perpendicular to the machined surface. The machine tool that traditionally performs this operation is a milling machine.

Milling is an interrupted cutting operation: the teeth of the milling cutter enter and exit the work during each revolution. This interrupted cutting action subjects the teeth to a cycle of impact force and thermal shock on every rotation. The tool material and cutter geometry must be designed to withstand these conditions. Cutting fluids are essential for most milling operations.

MILLING OPERATION:

The cutter is lifted to show the chips, and the work, transient, and machined surfaces.




Fig.1. Milling operation

TYPES OF MILLING PROCESS

There are two basic types of milling process, as shown in the figure

- 1. Down (climb) milling, when the cutter rotation is in the same direction as the motion of the work piece being fed, and
- 2. Up (conventional) milling, in which the work piece is moving towards the cutter, opposing the cutter direction of rotation:

Email: editor@ijermt.org

July- 2018 Volume 5, Issue 4

www.ijermt.org

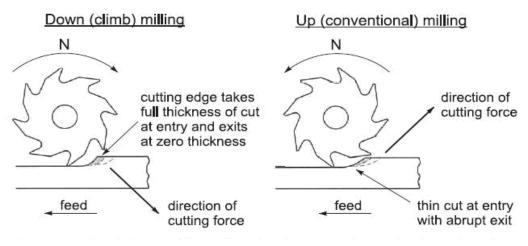


fig.3 types of milling process

Fig 2. Types of milling process

In down milling, the cutting force is directed into the work table, which allows thinner work parts to be machined. Better surface finish is obtained but the stress load on the teeth is abrupt, which may damage the cutter. In up milling, the cutting force tends to lift the work piece. The work conditions for the cutter are more favorable. Because the cutter does not start to cut when it makes contact (cutting at zero cut is impossible), the surface has a natural waviness.

As per results obtained, effects of various input parameters on output characteristics have discussed.

EFFECT OF VARIOUS INPUT PARAMETERS ON OUTPUT CHARACTERISTIC (SURFACE ROUGHNESS)

The average value of surface roughness (μ m) at each parameter (cutting speed, feed rate, depth of cut) is computed and the results are tabulated, similarly the result obtained for S/N data (db) is given. The main effect along with the corresponding S/N ratio value is plotted.

Effect of cutting speed on SR

The higher the cutting speed less will be the surface roughness. Surface roughness is minimum at the higher level of cutting speed. The higher cutting speed causes the low burr size thus the surface finish increases.

Effect of feed rate on SR

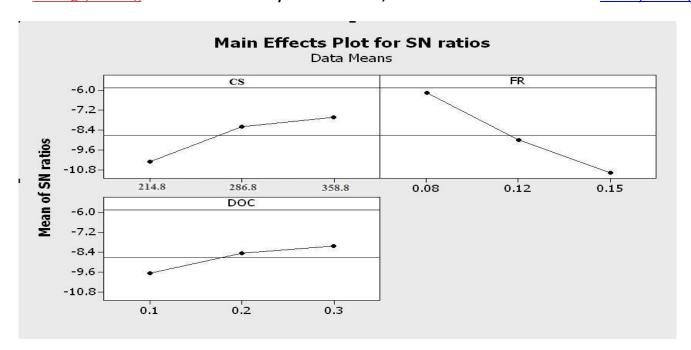
With the decrease of feed rate, surface roughness also decreases. It is observed that the minimum surface roughness value obtained at the first level (.08 m/tooth). Higher the feed rate, higher will be the tool wear thus increases the value of surface roughness.

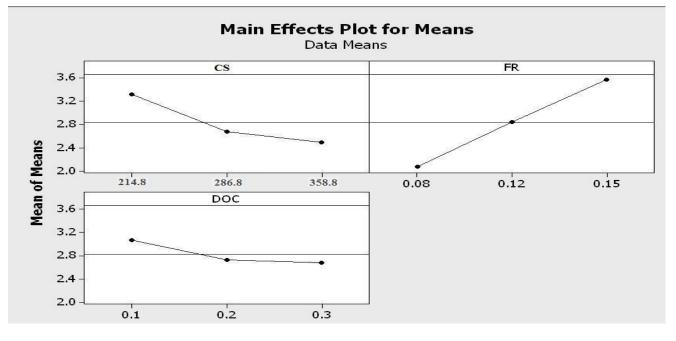
Effect of depth of cut on SR:

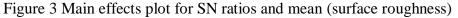
It is observed that the increased value of depth of cut will decrease the value of surface roughness. The level considered in this investigation is finishing range. At the lower depth of cut the tool deflection high and it will decreases with increase of depth of cut in.

Email:editor@ijermt.org July- 2018 Volume 5, Issue 4

ISSN: 2348-4039 www.ijermt.org







This Figure shows that the highest value of cutting speed, lower value of feed rate and higher value of depth of cut gives the better surface finish (lower surface roughness). Therefore, the optimum cutting condition will be (Cutting speed 358.8m/min (A3), feed rate 0.08mm/tooth (B1), and depth of cut 0.3mm (C3).

EFFECT OF VARIOUS INPUT PARAMETERS ON OUTPUT CHARACTERISTIC (SR)

The average value of Material Removal Rate (mm³/sec.) at each parameter (cutting speed, feed rate, depth of cut) is computed and the results are tabulated. Similarly the result obtained for S/N data (db). The main effect along with the corresponding S/N ratio value is plotted.

Effect of cutting speed on MRR

Email:editor@ijermt.org

July- 2018 Volume 5, Issue 4

www.ijermt.org

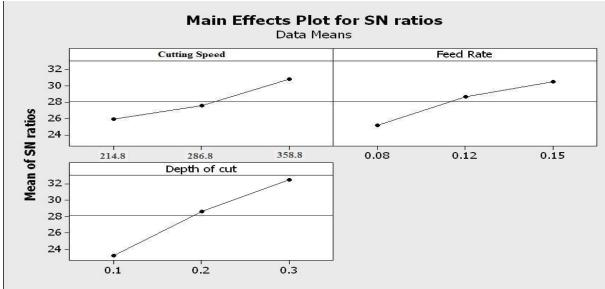
It is seen that the MRR is higher at the third level of cutting speed (358.8m/min). As the cutting speed increases the processing time will decreases thus the material removal rate increases.

Effect of feed rate on MRR

With the increase in the feed rate, the MRR increases. It is seen that the highest MRR is obtained at the third level (0.15m/tooth). Higher the feed rate lower the processing time thus increases the MRR.

Effect of depth of cut MRR

It is seen that the MRR is maximum at the third level of depth of cut (0.3mm). As the depth of cut increases, the volume of material removal also increases thus the MRR increases.



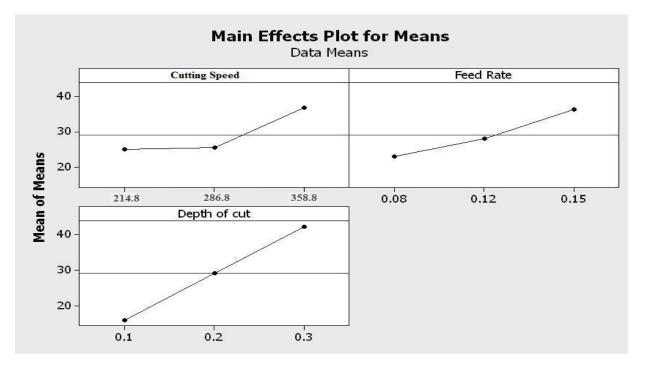


Figure 4.Main effect plots for SN ratio and mean data (MRR)

International Journal of Engineering Research & Management Technology

Email:editor@ijermt.org

July- 2018 Volume 5, Issue 4

ISSN: 2348-4039

www.ijermt.org

This figure shows that the higher value of cutting speed, higher value of feed rate and higher value of depth of cut gives the highest Material removal rate. Therefore, the optimum cutting condition will be (Cutting speed 358.8m/min (A3), feed rate 0.15mm/tooth (B1), and depth of cut 0.3mm (C3).

CONCLUSIONS DRAWN FROM THE WORK DONE IN THIS INVESTIGATION

Taguchi's robust design method is suitable to analyze the metal cutting problem as described in the present work. In end milling, increase in cutting speed, decrease in feed rate and increase in depth of cut will decreases the surface roughness within specified test range. In end milling, use of high cutting speed (358.8m/min.), low feed rate (0.08mm/tooth) and high depth of cut (0.3mm) are optimized parameters to obtained better surface finish for the specific test range in a H13 material. In end milling, increase in cutting speed, increases in feed rate and increase in depth of cut will decreases the MRR within specified test range. The feed rate and cutting speed are by far the most dominant factor then the depth of cut for surface finish. High feed rate (0.15mm/tooth), high depth of cut (0.3mm) and high cutting speed (358.8m/min) are optimized parameters for higher value of resultant Material removal rate for the specific test range. The depth of cut is by far the most dominant factor for material removal rate for the specific test range. The depth of cut is by far the most dominant factor for material removal rate out of others studied. Low cutting speed should be used for long cutter life. High cutting speed and low feeds give best surface finishes; depth of cut should be low but not so low that it led to the vibration of tool. For hot die steel cutting speed should be 250-350m/min.

REFERENCES

- 1. Kromanis, A.; Krizbergs, (2008) "3d Surface Roughness Prediction Technique In End Milling Using Regression Analysis", Tallinn, Estonia Industrial Engineering.
- Tao Ye, Cai-Hua Xiong, (2008)" Geometric Parameter Optimization In Multi-Axis Machining", Computer-Aided Design 40 (2008) 879–890.
- 3. S. Doruk Merdol, Yusuf Alt, (2008) "Virtual Cutting And Optimization Of Three-Axis Milling Processes", International Journal Of Machine Tools & Manufacture 48 1063–1071.
- H.-S. Lu, J.-Y. Chen, Ch.-T. Chung, (2008)" The Optimal Cutting Parameter Design Of Rough Cutting Process In Side Milling", Volume 29 Issue 2.
- 5. M.A. Lajis, A.N. Mustafizul Karim, A.K.M. Nurul Amin, A.M.K. Hafiz, L.G. Turnad, (2008) "*Prediction Of Tool Life In End Milling Of Hardened Steel Aisi D2*", Issn 1450-216x Vol.21 No.4, Pp.592-602.
- J. V. Abellan, F. Romero, H. R. Siller, A. Estruch And C. Vila, (2014)" Adaptive Control Optimization Of Cutting Parameters For High Quality Machining Operations Based On Neural Networks And Search Algorithms", Isbn 78-953-7619-16-9, Pp. 472, I-Tech, Vienna, Austria.
- 7. Guillem Quintana, Joaquim Ciurana, Daniel Teixidor, (2012)" A New Experimental Methodology For Identification Of Stability Lobes Diagram In Milling Operations ",International Journal Of Machine Tools & Manufacture 48 1637–1645.
- 8. S. Khachan, F. Ismail, (2008)" *Machining Chatter Simulation In Multi-Axis Milling Using Graphical Method*", International Journal Of Machine Tools And Manufacture.
- 9. Ping-Han Wu, Yu-Wei Li, Chih-Hsing Chu, (2008)" *Optimized Tool Path Generation Based On Dynamic Programming For Five-Axis Flank Milling Of Rule Surface*", International Journal Of Machine Tools & Manufacture 48, 1224–1233.
- 10. M.T. Hayajneh, M.S. Tahat, J. Bluhm , (2008) "Study Of The Effects Of Machining Parameters On The Surface Roughness In The End-Milling Process", Jordan Journal Of Mechanical And Industrial Engineering.
- 11. H.Cao, X.Chen, Y.Zia, F.Ding,H.Chen, J.Tan, Z.He, (2008)" End Milling Tool Breakage Detection Using Lifting Scheme And Mahalanobis Distance", International Journal Of Machine Tools & Manufacture 48, 141–151.
- 12. A.Javidi, U.Rieger, W.Eichlseder, (2008)" The Effect Of Machining On The Surface Integrity And Fatigue Life", International Journal Of Fatigue 30, 2050–2055.
- 13. H.Basak, H. H.Goktas, (2008)" Burnishing Process On Al-Alloy And Optimization Of Surface Roughness And Surface Hardness By Fuzzy Logic", Technical Education Faculty, Mechanical Education Department, Bes_Evler, 06500 Ankara, Turkey.
- 14. J. Wang, Q. Zhang, (2007) "Study Of High-Performance Plane Rake Faced Twist Drills. Geometrical Analysis And Experimental Investigation", International Journal Of Machine Tools & Manufacture 48, 1276–1285.
- 15. M.Kurt & E.Bagci & Y.Kaynak, (2007) "Application Of Taguchi Methods In The Optimization of Cutting Parameters For Surface Finish And Hole Diameter Accuracy In Dry Drilling Processes", Int. J Adv. Manufacturing Technology -1368-2.
- 16. D. Baji, B. Lela, D.Ivkovi, (2007) "Modeling Of Machined Surface Roughness And Optimization Of Cutting Parameters In Face Milling", Original Scientific Paper – Izvorni Znanstveni Rad.
- 17. A.F.Desouza . R.T.Coelho, (2006) "Experimental Investigation Of Feed Rate Limitations On High Speed Milling Aimed At Industrial Applications", Springer-Verlag London Limited.

International Journal of Engineering Research & Management Technology

www.ijermt.org

- 18. Chang Ching-Kao & H. S. Lu , (2006) "The Optimal Cutting-Parameter Selection Of Heavy Cutting Process In Side Milling For Sus304 Stainless Steel" Int J Adv Manuf Technol 34:440–447.
- 19. Hari Singh And Pradeep Kumar (2006) "Optimizing Feed Force For Turned Parts Through The Taguchi Technique", S⁻Adhan⁻A Vol. 31, Part 6, Pp. 671–681.
- 20. A.M. Bassiuny, Xiaoli Li , (2006) "Flute Breakage Detection During End Milling Using Hilbert–Huang Transform And Smoothed Nonlinear Energy Operator", International Journal Of Machine Tools & Manufacture 47 1011–1020.
- 21. X. Liu , K. Cheng , (2005) "Modelling The Machining Dynamics Of Peripheral Milling" ,International Journal Of Machine Tools & Manufacture 45, 1301–1320.
- 22. Warner J.C. & Connor J.O. (2005) "Molding Process Is Improved By Using The Taguchi Method", Modern Plastics, 65-68.
- 23. Lieh-Dai Yang, Joseph C. Chen, (2003) "Statistical Assisted Fuzzy-Nets Based In-Process Surface Roughness Prediction (S-Fn-Ipsrp) System In End Milling Operations", Statistical Fuzzy-Nets Based In-Process Surface Roughness Prediction 494-511.
- 24. Benardos P.G. & Vosniakos G.C. (2002) "Prediction Of Surface Roughness In Cnc Face Milling Using Neural Networks And Taguchi's Design Of Experiments", Robotics And Computer-Integrated Manufacturing, 18(5-6), 343-354.
- 25. Mr. John L. Yang & Dr. Joseph C. Chen, (2001) "A Systematic Approach For Identifying Optimum Surface Roughness Performance In End-Milling Operations" Journal Of Industrial Technology, Volume 17, Number 2.
- 26. Dr. Mike S. Lou, Dr. Joseph C. Chen & Dr. Caleb M. Li, (1999) "Surface Roughness Prediction Technique For Cnc End-Milling", Journal Of Industrial Technology • Volume 15, Number 1.
- 27. Moheb M. Hanna, Arthur Buck, And Roger Smith, (1996) "Fuzzy Petri Nets With Neural Networks To Model Products Quality From A Cnc-Milling Machining Centre" Ieee, Vol. 26, No. 5.
- 28. Uros Zuperl, Franci, Valentina Gecevska, (1996) "Optimization Of Characteristic Parameters In Milling By Using Pso Evolution Technique".
- 29. www.wikipedia.com
- 30. www.google.com
- 31. www.socr.ucla.edu
- 32. Taguchi techniques for quality engineering by Philip j Ross.